Job Aid

Student -- Coupon Code and Online Application Process

Purpose

This job aid will guide prescreened students through the FEMA Emergency Management Institute (EMI) "L" (indirect/local) course application process. After screening, students are directed to the NETC Online Admissions Application system. They then enter the courses coupon code and complete the student application process.

General Information

The National Fire Academy and the Emergency Management Institute have transitioned to an online admissions system. The online admissions application can be found here:

<u>NETC Online Admissions Application</u> (https://training.fema.gov/generaladmissionsapplication)

If a student has any issues or questions regarding the online admissions system or the process, please contact:

NETC Admissions Department (301) 447-1035 NETCAdmissions@fema.dhs.gov

If a student has any issues with the FEMA Student Identification System (SID) system, please contact:

FEMA SID Help Desk (866) 291-0696 femasidhelp@cdpemail.dhs.gov

Hours of Operation: 7:30 A.M. to 4:30 P.M. CST

Website: <u>FEMA Student Identification (SID) System</u> (https://cdp.dhs.gov/femasid/#intro)



Course Information and Coupon Code

Directions to State, Tribal, or Territorial Training Officers (hereafter known as STOs) or Federal Training Managers. Fill in and provide the following information to the prescreened students to enable them to enroll in the course:

Course Number:	_ Title:	Dates:	_to
Course Location (City a	nd State):		
Course Coupon Code:			
Course Coupen Cous			
Head of Organization/I	Endorsing Official		
Name, Title:			
Email Address:		• • • • • • • • • • • • • • • • • • • •	

Note: Courses will be open once the course is listed in the NETC Application System. The class will remain open 14 days after the class is complete. A failure to turn in an application will result in not receiving credit for the course.



Student Application -- Step-By-Step Process

Step 1: The student must input their **FEMA Student ID** and first/last name. If you do not already have a FEMA Student ID (SID), go to https://cdp.dhs.gov/FEMA SID to register for one. The FEMA SID is 10 digits. The student must click "Verify" after entering their FEMA SID and first and last names. The system will return the middle name, suffix, and date of birth from the SID system.

FEMA SID				
SID must be verified before continuing.				
* FEMA SID:	000000000			
* First Name:	Student Name			
Middle Name:				
* Last Name:	Student Name			
Suffix:	<select suffix=""> ✓</select>			
Birth Date:				
Verify				

Step 2: To continue, the student must see "Verified!" after clicking Verify. Select Next to continue.





Step 3: Complete the fields on the **Demographic Information** screen (starred fields are required). Select Next to continue.

			Demographic Information
* Home Address 1:	Home Address		* Work Phone: (555) 555-5555
Home Address 2:			* Personal Phone: (555) 555-5555
* Home City:	City		Fax: ()
* Home Country:	UNITED STATES	٧	* Email Address: Email Address
* State:	<select state=""></select>		* Confirm Email Address ×
* Home Zip:	Zip Code		Address:
US Citizen:	Yes 🗸		

Step 4: Enter the "Coupon Code" into the invitation code and click "Apply."

Course/Offer Information				
Invitation Code: If you have been given an invitation code, enter the code and click the apply button. Invitation Only offers for this code will now be listed. To return to non-invitation course/offers, click 'Clear' Apply Clear				



Step 5: The **Course/Offer Information** screen requires the student to select a course.

NOTE: Only the course associated with the coupon code will be visible. Select Apply and then select Next.

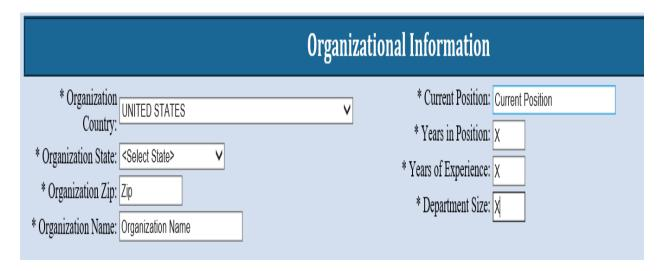


Step 6: The **Course/Offer Information** (continued) The start date will be filled in by the system along with the course location. Select an Offer Title. For "L" courses, disregard the "Briefly describe...". Complete disabilities drop-down, if applicable. Once completed, select Save and then Next.

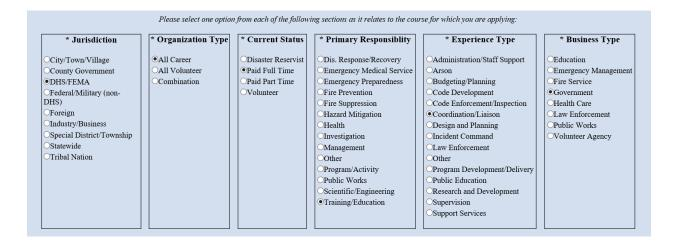
	L0950 - NIMS ICS All-Hazards Incident Commander			
	Your course will not be added until you select the save button below.			
Offer Information	tour course mit not be united annit you select the sure Dullon Delays.			
* Offer Start Date: 11	11/14/2022 🗸 🕡			
	Monroe, NC V			
	Select Title>			
2500 character(s) rem	A solution			
2500 character(s) rem	uung			
	y disabilities/special accommodations (allergies, medical, learning disabilities to include dyscalculia, dysgraphia, dyslexia, etc.) which would during your attendance in training? No v			
	Save Cancel			



Step 7: On the Organizational Information section, the student must fill in all information requested.



Step 8: On this screen, the student must check a box in each category. Once completed, the student should select Next.

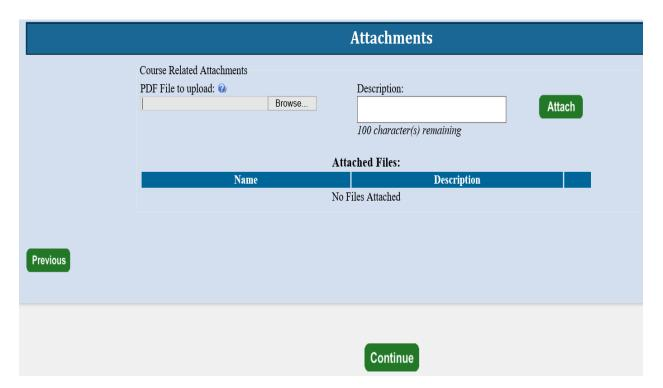


Step 9: The next screen is labeled **Other Information.** This section is optional. These fields are used for statistical purposes only. Once completed, select Next.





Step 10: If there are no **attachments**, select Next.



Step 11: At this point, the student will be asked if they have completed all the information. They should select Yes. If there is any required information that is missing, they will need to go back and correct that before the application is forwarded. Student Acknowledgement attestation statement is presented. Check the box and press Continue.



Step 12: The **Head of Organization Information** is where the student enters the name and email address of the State Training Officer primary or alternate.

The system will automatically populate based upon the agency and state selection associated with your FEMA SID.

If the field remains blank, enter the information provided by your State Training Officer or Federal Training Manager on page 1 of this Job Aid.

Once the student clicks Submit, the Head of the Sponsoring Organization has 14 days to respond to the request or it will be automatically rejected.

*** 4 *** 00000000000000000000000000000	
* Head of Organization Name:	
* Head of Organization Title:	
* Head of Organization Email:	
* Confirm Head of Organization Email:	
Submit	

This is the final screen showing the student that they successfully applied for their selected course.

Congratulations! You have successfully submitted your application(s) for the following courses:					
Code	Title	Endorsement Needed?			
The courses noted above require endorsement from the head of your sponsoring organization. These applications will be forwarded to the appropriate parties for endorsement. If endorsed your application will then be forwarded to the National Emergency Training Center for further review and you will receive notice. You will receive email confirmation of your submissions shortly.					

